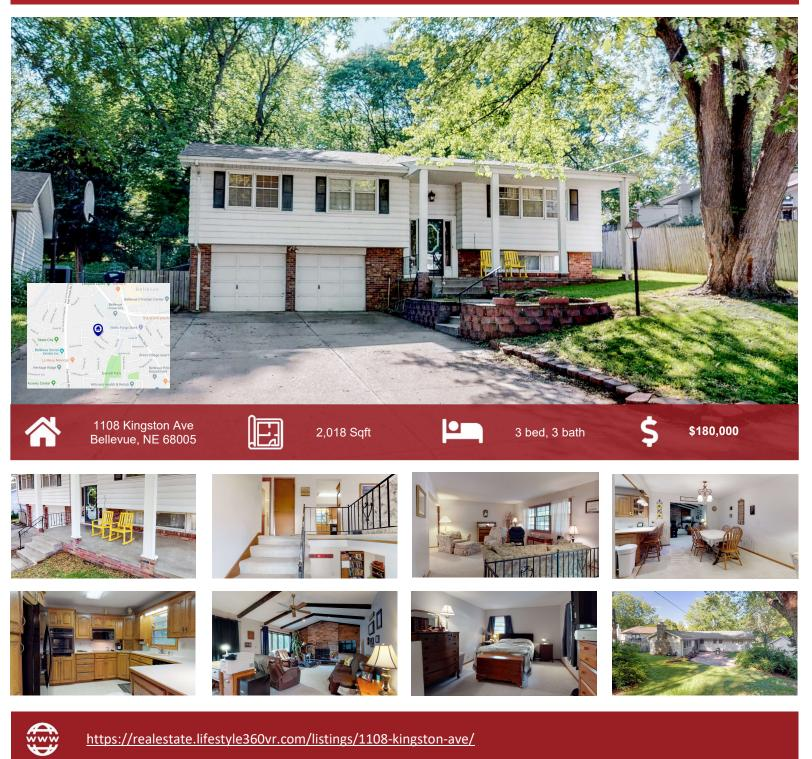
Twin Ridge Split Entry Home









Teri & Sara Team NEBRASKA Realty





DESCRIPTION

Whole lot of house for the money! Huge main floor family room addition on back of home with vaulted ceilings, fireplace, and walks out to patio! Kitchen has cabinets galore, a lot of counter top space, breakfast bar, and pantry. Most cupboards & pantry drawers roll out. Large, fenced-in yard with garden area and fruit trees. Bellevue Public Schools.

PROPERTY FEATURES

- **Appliances Included** •
- **Bellevue Public Schools** •
- Breakfast Bar
- Central Air Cooling
- Covered Porch •
- **Daylight Windows**

WHAT'S NEARBY?

Education

- **Bellevue Public Schools**
- Bellevue University (4.7 mi)
- Noah's Ark Preschool (0.64 mi)

Park

- Swanson Park (2.31 mi)
- Haworth Park (2.2 mi)
- Elmwood Park (6.59 mi)

Grocery

- Baker's Supermarket (0.47 mi)
- ALDI (1.35 mi)

Floor-to-Ceiling Brick Fireplace •

- Forced Air Heating
- Large Family Room Addition
- Vaulted Family Room Ceiling
- Patio

Restaurants

- Stella's Hamburgers (0.73 mi) .
- Ono Pinay Kitchen (1.49 mi)
- The Special Restaurant (1.05 mi)

Coffee Shops

- Downtown Coffee Shop (1.68 mi)
- Starbucks (0.93 mi)
- First Watch (1.18 mi)



Teri & Sara Team **NEBRASKA Realtv**



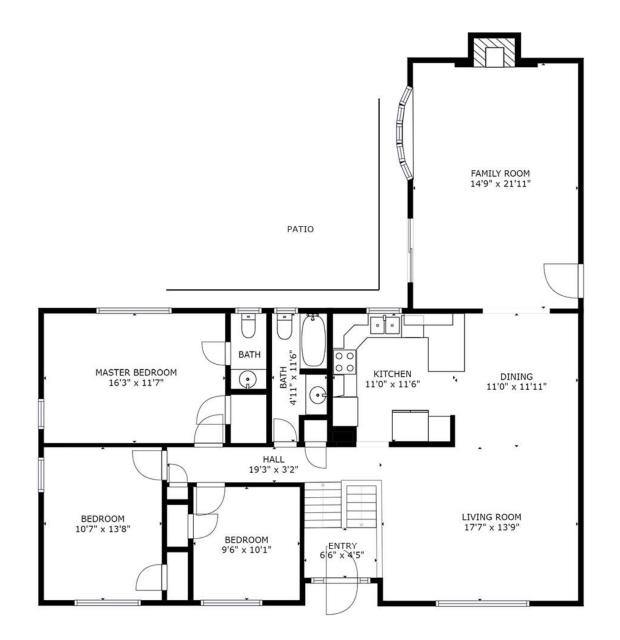






MAIN FLOOR 1108 KINGSTON AVE

SIZES AND DIMENSIONS ARE APPROXIMATE. ACTUAL MAY VARY.





Teri & Sara Team N NEBRASKA Realty

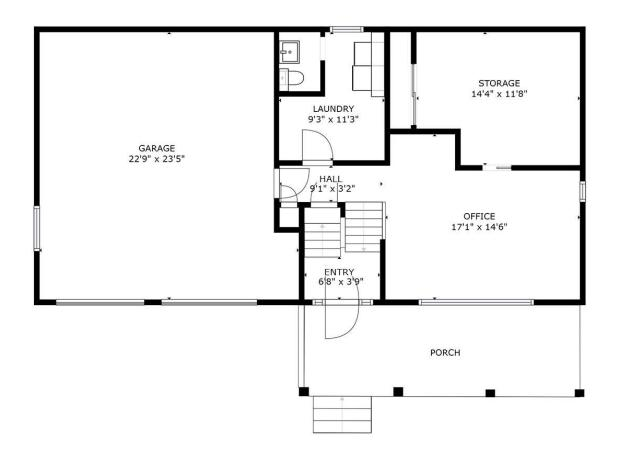




Twin Ridge Split Entry Home

LOWER LEVEL 1108 KINGSTON AVE

SIZES AND DIMENSIONS ARE APPROXIMATE. ACTUAL MAY VARY.





Teri & Sara Team NEBRASKA Realty

